



10A HIGH CURRENT STANDARD DIODE



Features

- Diffused Junction
- Low Forward Voltage Drop
- High Current Capability
- High Reliability
- High Surge Current Capability

Mechanical Data

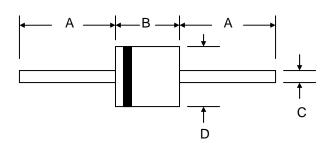
Case: P-600, Molded Plastic

 Terminals: Plated Leads Solderable per MIL-STD-202, Method 208

Polarity: Cathode BandWeight: 2.1 grams (approx.)Mounting Position: Any

Marking: Type Number

Lead Free: For RoHS / Lead Free Version,
 Add "-LF" Suffix to Part Number, See Page 4



P-600				
Dim	Min	Max		
Α	25.4	_		
В	8.60	9.10		
С	1.20	1.30		
D	8.60	9.10		
All Dimensions in mm				

Maximum Ratings and Electrical Characteristics @TA=25°C unless otherwise specified

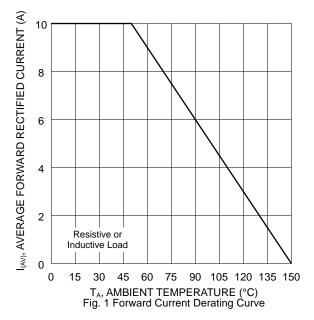
Single Phase, half wave, 60Hz, resistive or inductive load. For capacitive load, derate current by 20%.

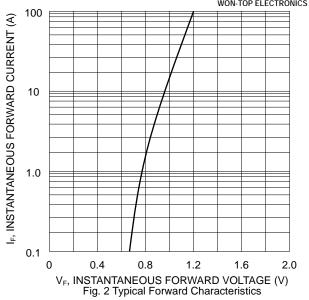
Characteristic	Symbol	10A05	10A1	10A2	10A4	10A6	10A8	10A10	Unit
Peak Repetitive Reverse Voltage Working Peak Reverse Voltage DC Blocking Voltage	VRRM VRWM VR	50	100	200	400	600	800	1000	٧
RMS Reverse Voltage	VR(RMS)	35	70	140	280	420	560	700	V
Average Rectified Output Current (Note 1) @T _A = 50°C	lo				10				Α
Non-Repetitive Peak Forward Surge Current 8.3ms Single Half Sine-Wave Superimposed on Rated Load (JEDEC Method)	IFSM				600				А
Forward Voltage @I _F = 10A	VFM				1.0				V
	lгм				10 100				μA
Typical Junction Capacitance (Note 2)	Сл		1	50			80		pF
Typical Thermal Resistance Junction to Ambient (Note 3)	R JA	15					°C/W		
Operating and Storage Temperature Range	ТJ, Tsтg	-50 to +150					°C		

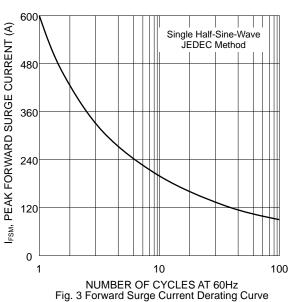
Note: 1. Leads maintained at ambient temperature at a distance of 9.5mm from the case.

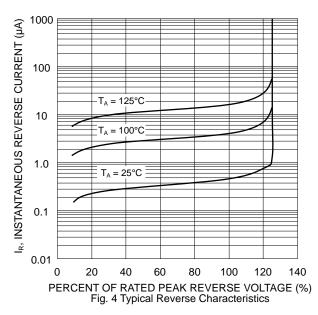
- 2. Measured at 1.0 MHz and Applied Reverse Voltage of 4.0V D.C.
- 3. Mounted on FR-4 PCB with 30mm x 30mm copper pad.

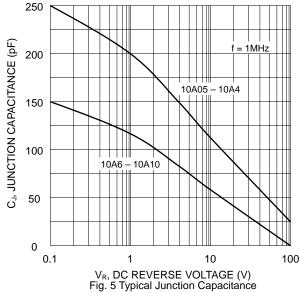








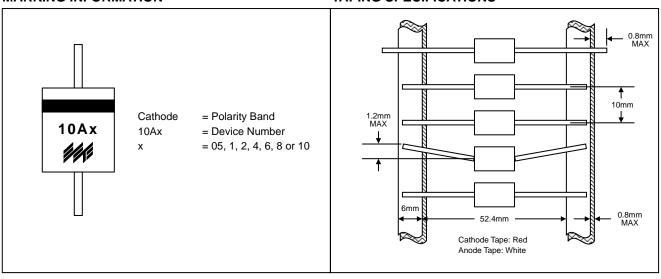




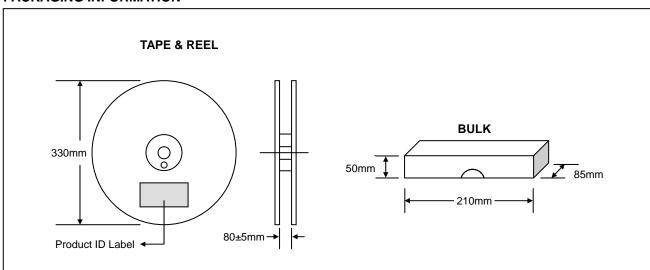


MARKING INFORMATION

TAPING SPECIFICATIONS



PACKAGING INFORMATION



Packaging	Reel Diameter / Box Size (mm)	Quantity (PCS)	Carton Size (mm)	Quantity (PCS)	Approx. Gross Weight (KG)
TAPE & REEL	330	800	370 x 370 x 420	4,000	12.0
BULK	210 x 85 x 50	250	500 x 255 x 275	7,000	17.0

Note: 1. Paper reel, white or gray color. Core material: plastic or metal.

2. Components are packed in accordance with EIA standard RS-296-E.



ORDERING INFORMATION

Product No.	Package Type	Shipping Quantity
10Ax-T3	P-600	800/Tape & Reel
10Ax	P-600	250 Units/Box

- Products listed in **bold** are WTE **Preferred** devices.
- 1. 2. Shipping quantity given is for minimum packing quantity only. For minimum order quantity, please consult the Sales Department.

 To order RoHS / Lead Free version (with Lead Free finish), add "-LF"
- 3. suffix to part number above. For example, 10A05-T3-LF.

WON-TOP ELECTRONICS and are registered trademarks of Won-Top Electronics Co., Ltd (WTE). WTE has checked all information carefully and believes it to be correct and accurate. However, WTE cannot assume any responsibility for inaccuracies. Furthermore, this information does not give the purchaser of semiconductor devices any license under patent rights to manufacturer. WTE reserves the right to change any or all information herein without further notice.

WARNING: DO NOT USE IN LIFE SUPPORT EQUIPMENT. WTE power semiconductor products are not authorized for use as critical components in life support devices or systems without the express written approval.

Won-Top Electronics Co., Ltd. No. 44 Yu Kang North 3rd Road,

Chine Chen Dist., Kaohsiung 806, Taiwan

Phone: 886-7-822-5408 or 886-7-822-5410

Fax: 886-7-822-5417 Email: sales@wontop.com Internet: http://www.wontop.com

We power your everyday.